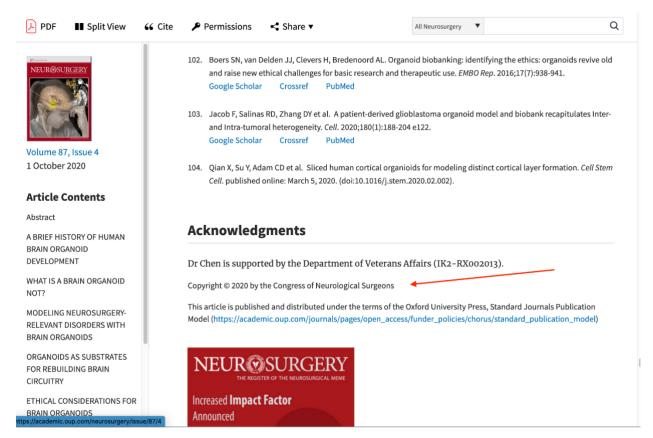



Accessing Images from Journal Articles at the Article Level

- 1. Navigate to your image of choice on the Neurosurgery website
- 2. Click "Download Slide" immediately below the image. This will download the image as a PPT file. This will include the full figure legend as well as bibliographic information for the article.
 - a. We've established that the Education Division volunteers can reuse content © to CNS without seeking additional permission but this does not apply either to articles copyrighted to another entity, i.e. published Open Access, as a US Government Publication, or under Crown Copyright, or individual pieces of content within an article (i.e. figures, tables, videos, etc.) reproduced from another source. Most of our articles are © to CNS but they should be sure to check the article © line. This can be found at the very bottom of the HTML version of the article (see below)



or on the first page of the PDF version of the article. (see below)

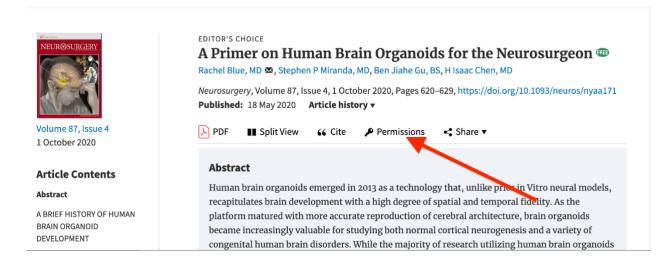




If a particular piece of content within an article © to CNS is © to another entity it will be noted in the legend. See Figure 1 in example article https://academic.oup.com/neurosurgery/article/87/4/620/5838831.

You can still use content © to another entity but they will need to secure permission which they can do by clicking the "Permissions" icon at the very top of the article's page (see below).





They will need to be sure to adhere to all requirements listed in the license generated one of which will be including attribution text.

b. For content © to CNS, we ask that full attribution be provided in the resources section of the article: Reprinted from [insert article citation]. Copyright © 2020 by the Congress of Neurological Surgeons."

Rhoton's

- The Rhoton book is comprised of content originally published in *Neurosurgery*.
- https://academic.oup.com/neurosurgery/issue/47/suppl 3
- https://academic.oup.com/neurosurgery/issue/51/suppl 4